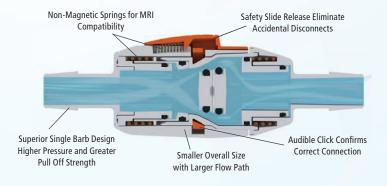
CHANGING THE WAY YOU CONNECT

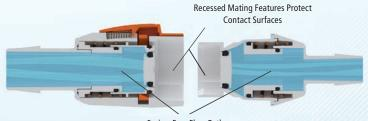


SeriesLock™ the spring-free flow path® quick disconnect solution!

SeriesLock™ is a new, innovative, quick-connect coupler that allows a larger volume of fluid to pass through at lower line pressures. Male valve assemblies include a vented spring chamber that helps eliminate fluid cross over. Recessed mating features protect contact surfaces and prolong the life of the O-rings helping to ensure a better seal for longer. Manufactured with ISO 10993 compliant materials, standard, the ability to be sterilized, and the added option of non-magnetic springs can help SeriesLock integrate into existing clinical components. The audible click upon connection and the safety slide release are both features to help minimize accidental disconnects.

Four different body sizes are available to accommodate tubing sizes ranging from 1/16" ID to 3/4" ID Tubing. Fittings are available in a variety of materials and with multiple configurable options to fit your specific needs.





Spring-Free Flow Path



For a quote, call us 970-667-2728



PART NUMBER SCHEMA 100 SERIES:



PART NUMBER SCHEMA MICRO-CONNECT 200 SERIES:



OPEN ONLY SERIES (MBO / MPMO) DOES NOT INTERFACE WITH VALVED AND OPEN (MBV / MPMV) SERIES.

O-RING SELECTION

Buna-N - Standard

Buna-N (also known as nitrile or NBR O-rings) are the most widely used o-ring material and offer excellent sealing and mechanical properties, excellent resistance to oils, solvents, gasoline, and petroleum-based fluids.

Temperature range: -20° to 225°F (-28° to 107°C)

SAE AS568, SAE J200, ASTM D2000

EPDM - Option

Ethylene-propylene-diene rubber (also known as EPR) is resistant to extreme cold, steam, hot water, sunlight and UV, dilute acids, ketones, alkalis. Not for use with solvents, aromatic hydrocarbons.

Temperature range: -40° to 212°F (-40° to 100°C)

SAE AS568, ASTM D2000

Silicone - Option
Non Lubricated Silicone - Option⁽¹⁾

Silicone is resistant to extreme temperatures, outstanding flexural and fatigue life, and low compression set. Resistance to fungal growth, UV and ozone exposure, and weathering. Not for use with fuels, silicone and petroleum-based oils, and acids.

Temperature range: -40° F to $+400^{\circ}$ F (-40° C to $+204^{\circ}$ C)

SAE AS568, SAE J200

Viton - Option

Viton exhibits excellent resistance to high temperature and low compression set. Temperature range: $0^{\circ}F$ to $+400^{\circ}$ (- $17^{\circ}C$ to $+204^{\circ}C$).

SAE AS568, SAE J200, ASTM D2000

(1) Autoclave sterilization with the use of non-lube silicone o-rings and Polypropylene materials is not recommended.

HOUSING MATERIALS



Acetal (AC)



Glass-Filled Black Nylon (GFBN)



Polypropylene (PP)



Polysulfone (PS)



Polyvinylidene fluoride (PVDF) / Kynar

SPRING SELECTION

302 Stainless Steel - Standard
Non-Magnetic - Option

BUTTON COLOR



Acetal (AC) - Opaque white in color with high stiffness, toughness and high wear resistance due to naturally high lubricity. Excellent long-term dimensional stability with high creep and fatigue resistance. Resistance to alcohols, esters, ketones, and aliphatic/aromatic hydrocarbons. Medical grade material with USP Class VI and ISO 10993-5 (cytotoxicity) ratings. Compliant to FDA 21 CFR 177.2470, Regulation No. 10/2011, REACH EC 1907/2006, Europe Decision 2001/2/EC:TSE, BSE – No Animal Origin and Phthalate/Latex/BPA free.

Glass-Filled Black Nylon (GFBN) - Gloss black in color with extremely high stiffness, impact resistance and wear resistance. Material can handle high stress loading at elevated temperatures and lower strains. Resistance to fuels, lubricants and many chemicals but may be vulnerable to attack buy phenols, strong acids and oxidizing agents. Compliant to PROP65, REACH 191, EU Directive 2011/65/EC Restriction of Hazardous Substances (RoHS), EU Directive 2003/11/EC, and EU Directive 2015/863-ROHS.

Polypropylene (PP) - Translucent in color produced without animal derived components. Material can be sterilized with radiation, ETO, and autoclave⁽¹⁾ methods. Excellent single use / limited reuse material for economy and Medical grade material with USP Class VI, USP 85, USP 88, USP 661 ratings and ISO 10993-5 (cytotoxicity) ratings. Compliant to FDA 21 CFR 177.1520(a) and (c). Europe Decision 2001/2/EC:TSE, BSE — No Animal Origin and Phthalate/Latex/BPA free.

Polysulfone (PS) - Tough, rigid, high strength material suitable for continuous use at 300°F. Withstands oxidation, hydrolysis, prolonged high temperature exposure and repeated sterilization. Resistance to mineral acids, alkali and salt solutions, detergents and hydrocarbon oils. May be attacked by ketones, chlorinated hydrocarbons and aromatic hydrocarbons. Europe Decision 2001/2/EC:TSE, BSE – No Animal Origin and Phthalate/Latex/BPA free. Compliant to FDA 21 CFR177.1655 and approved by the NSF.

Polyvinylidene Fluoride (PVDF) / **Kynar** - Outstanding chemical and UV resistance at both ambient and elevated temperatures. Material with high barrier properties, high purity and good mechanical and thermal properties. Abrasion, impact, flame and corrosion and chemical resistance. Europe Decision 2001/2/ EC:TSE, BSE – No Animal Origin and Phthalate/Latex/BPA free. USP Class VI, and various FDA and USDA certifications.

(1) Autoclave sterilization with the use of non-lube silicone o-rings and Polypropylene materials is not recommended.

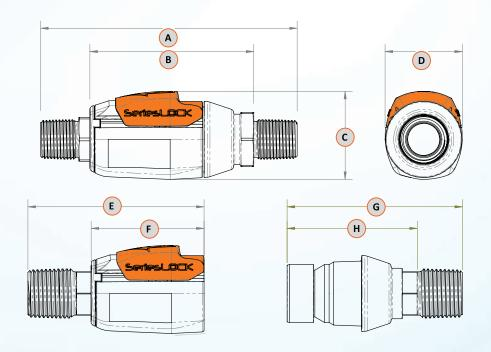
ASTM A313

ASTM F1058, ASTM B139

Orange button is standard. Natural, Red and Blue are special order only.



ADAPTER - NPT THREAD FITTINGS:





		N	PT Adapteı	r Fittings ([Dimension	in Inches)			
Equivalent Tubing Size	NPT Adapter	Α	В	С	D	E	F	G	Н
1/8"	NPT 1/8"	3.04	1.96	0.90	0.84	2.09	1.44	1.90	1.46
3/16"	NPT 1/8"	3.04	1.96	0.90	0.84	2.09	1.44	1.90	1.46
1/4"	NPT 1/4"	3.62	2.13	1.12	0.99	2.41	1.57	2.23	1.58
5/16"	NPT 1/4"	3.62	2.13	1.12	0.99	2.41	1.57	2.23	1.58
3/8"	NPT 1/4"	3.62	2.13	1.12	0.99	2.41	1.57	2.23	1.58
1/4"	NPT 3/8"	3.62	2.13	1.12	0.99	2.42	1.57	2.23	1.58
5/16"	NPT 3/8"	3.62	2.13	1.12	0.99	2.42	1.57	2.23	1.58
3/8"	NPT 3/8"	3.62	2.13	1.12	0.99	2.42	1.57	2.23	1.58
1/2"	NPT 1/2"	4.63	2.80	1.50	1.32	3.02	1.93	3.00	2.22
5/8"	NPT 1/2"	4.63	2.80	1.50	1.32	3.02	1.93	3.00	2.22
3/4"	NPT 1/2"	4.63	2.80	1.50	1.32	3.02	1.93	3.00	2.22

		Valved .	Assembly Wei	ghts (gr)					
Equivalent	Fe	emale Assemb	ly	Male Assembly					
Tubing Size	PP	PVDF	GFBN	PP	PVDF	GFBN			
1/8"	8	13	12	4	7	6			
3/16"	8	13	12	4	7	6			
1/4"	11	19	17	6	9	9			
5/16"	11	19	17	6	9	9			
3/8"	11	19	17	6	9	9			
1/2"	27	45	41	15	27	23			
5/8"	27	45	41	15	27	23			
3/4"	27	45	41	15	27	23			



ADAPTER - NPT THREAD FITTINGS (CONT):

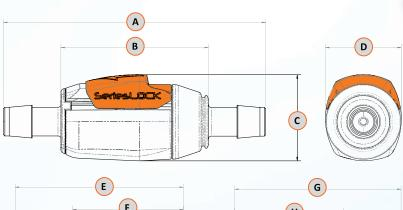
		Open <i>A</i>	Assembly Weig	hts (gr)				
Equivalent	Fe	emale Assemb	ly	I	Male Assembly	sembly		
Tubing Size	PP	PVDF	GFBN	PP	PVDF	GFBN		
1/8"	8	13	12	2	4	3		
3/16"	8	13	12	2	4	3		
1/4"	10	18	16	3	6	4		
5/16"	10	18	16	3	6	4		
3/8"	10	18	16	3	6	4		
1/2"	24	42	37	9	18	14		
5/8"	24	42	37	9	18	14		
3/4"	24	42	37	9	18	14		



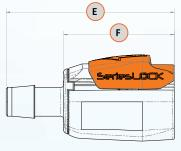
NPT Thread Adapter Female and Male – 1/8", 3/16", 1/4", 5/16", 3/8", 1/2" 5/8" and 3/4"

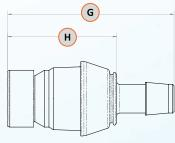


BARB FITTINGS:









	Barb Fittings (Dimension in Inches)										
Tubing Size	Α	В	С	D	E	F	G	Н			
1/8"	2.60	1.80	0.90	0.84	1.85	1.44	1.70	1.30			
3/16"	3.00	1.80	0.90	0.84	2.05	1.44	1.90	1.30			
1/4"	3.46	1.98	1.12	0.99	2.30	1.56	2.29	1.45			
3/8"	3.66	1.98	1.12	0.99	2.40	1.56	2.29	1.45			
1/2"	4.58	2.57	1.50	1.32	2.93	1.93	2.90	1.90			
3/4"	4.97	2.57	1.50	1.32	3.13	1.93	3.10	1.90			

	Valved Assembly Weights (gr)										
Tubing	F	emale Assemb	ly	Male Assembly							
Size	PP	PVDF	GFBN	PP	PVDF	GFBN					
1/8"	7	12	11	4	6	6					
3/16"	8	13	12	4	7	6					
1/4"	11	18	17	6	9	9					
3/8"	11	19	17	6	9	9					
1/2"	25	42	38	15	25	22					
3/4"	27	45	41	15	27	23					

	Open Assembly Weights (gr)										
Tubing	Fe	emale Assemb	ly	Male Assembly							
Size	PP	PVDF	GFBN	PP	PVDF	GFBN					
1/8"	7	12	11	2	4	3					
3/16"	8	13	12	2	4	3					
1/4"	10	17	15	3	5	4					
3/8"	10	18	16	3	6	4					
1/2"	22	39	34	9	18	14					
3/4"	24	42	37	9	18	14					



Large Body Female and Male – 1/2", 5/8" and 3/4" Barb Sizes



Medium Body Female and Male – 1/4", 5/16" and 3/8" Barb Sizes



Small Body Female and Male – 1/8" and 3/16" Barb Sizes



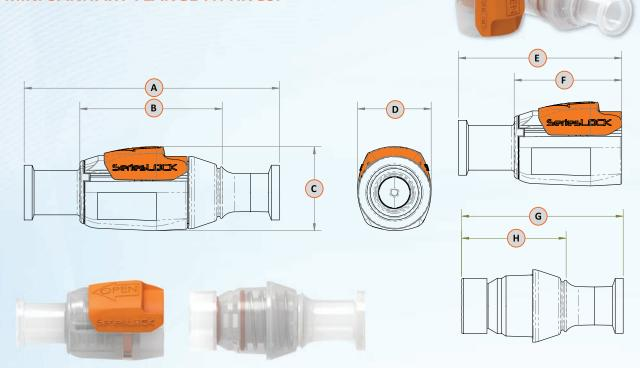
					Panel	Mount Fi	ttings					
Open a	Open and Valved Assemblies (Dimensions in Inches)						Ol	pen and V	alved Ass	emblies V	Veights (g	r)
٨	В	С	D	-	F	Size	Val	ved Assen	nbly	Ор	en Assem	bly
Α	Б	C	D	E	Г		PP	PVDF	GFBN	PP	PVDF	GFBN
2.04	1.14	0.5	0.97	0.87	0.695	1/8"	6	8	7	4	7	6
2.24	1.14	0.5	0.97	0.87	0.695	3/16"	6	8	7	4	7	6
2.68	1.45	0.5	1.05	1	0.695	1/4"	9	13	12	6	12	11
2.73	1.45	0.5	1.05	1	0.695	5/16"	9	13	12	6	12	11
2.78	1.45	0.5	1.05	1	0.695	3/8"	10	14	13	6	12	11
3.38	1.87	0.5	1.27	1.37	1	1/2"	20	24	22	14	20	16
3.48	1.87	0.5	1.27	1.37	1	5/8"	20	24	22	14	20	16
3.58	1.87	0.5	1.27	1.37	1	3/4"	21	25	23	15	21	17



Panel Mount Male - 1/8", 3/16", 1/4", 5/16", 3/8", 1/2" 5/8" and 3/4"



3/4" MINI SANITARY FLANGE FITTINGS:

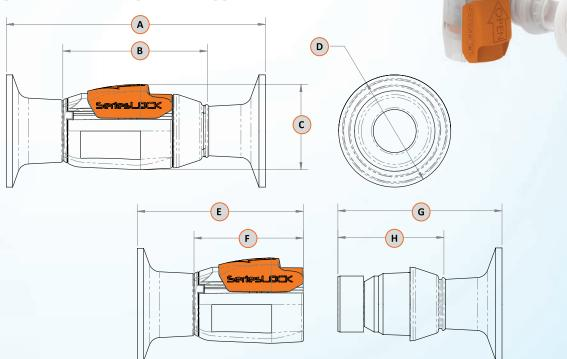


Sanitary Flange Female 1/4", 5/16" 3/8", 1/2" 5/8" and 3/4" and Male – 1/8", 3/16", 1/4", 5/16", 3/8", 1/2" 5/8" and 3/4"

		3/4" Mini S	anitary Fit	tings SF12	(Dimensior	n in Inches)		
Equivalent Tubing Size	Α	В	С	D	E	F	G	н
1/8"							2.11	1.33
3/16"							2.11	1.33
1/4"	3.9	1.92	1.12	0.99	2.57	1.57	2.37	1.43
5/16"	3.9	1.92	1.12	0.99	2.57	1.57	2.37	1.43
3/8"	3.9	1.92	1.12	0.99	2.57	1.57	2.37	1.43
1/2"	4.58	2.56	1.5	1.32	2.93	1.93	2.9	1.88
5/8"	4.58	2.56	1.5	1.32	2.93	1.93	2.9	1.88
3/4"	4.58	2.56	1.5	1.32	2.93	1.93	2.9	1.88

				Valved	and One	en Assem	bly Weig	hts (ar)				
Fema	Female Open and Valved Assemblies Weights (gr)							Open an	d Valved	Assemblie	es Weight	s (gr)
Val	Valved Assembly Open Assembly				Tubing Size	Val	ved Assen	nbly	Ор	en Assem	bly	
PP	PVDF	GFBN	PP				PP	PVDF	GFBN	PP	PVDF	GFBN
							6	8	7	4	7	6
						3/16"	6	8	7	4	7	6
11	18	17	10	17	15	1/4"	9	13	12	6	12	11
11	18	17	10	17	15	5/16"	9	13	12	6	12	11
11	19	17	10	18	16	3/8"	10	14	13	6	12	11
25	42	38	22	39	34	1/2"	20	24	22	14	20	16
25	42	38	22	39	34	5/8"	20	24	22	14	20	16
27	45	38	24	39	34	3/4"	20	24	22	14	20	16

1-1/2" SANITARY FLANGE FITTINGS:



	1-1/2" Sanitary Fittings SF24 (Dimension in Inches)										
Equivalent Tubing Size	Α	В	С	D	Е	F	G	Н			
1/2"	4.58	2.56	1.5	1.32	2.93	1.93	2.9	1.88			
5/8"	4.58	2.56	1.5	1.32	2.93	1.93	2.9	1.88			
3/4"	4.58	2.56	1.5	1.32	2.93	1.93	2.9	1.88			

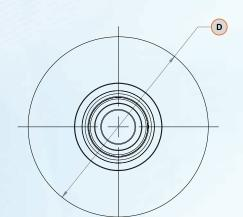
	Valved Assembly Weights (gr)										
Tubing	F	emale Assemb	ly	Male Assembly							
Size	PP	PVDF	GFBN	PP	PVDF	GFBN					
1/2"	31	53	48	26	32	29					
5/8"	31	53	48	26	32	29					
3/4"	31	53	48	26	32	29					

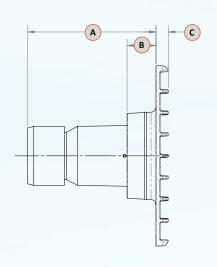
	Open Assembly Weights (gr)										
Tubing	Fe	emale Assemb	ly	Male Assembly							
Size	PP	PVDF	GFBN	PP	PVDF	GFBN					
1/2"	28	50	44	20	29	23					
5/8"	28	50	44	20	29	23					
3/4"	28	50	44	20	29	23					





PORT PLATE / BAG PORT FITTINGS:





	Port Plate / Bag Port Fittings											
Open and	Tubing	Ор	en and Va	lved As	semblies \	Weights (gr)					
А	В	С	D	Size	Valv	ed Assem	bly	Оре	en Assem	bly		
A	D	C	D		PP	PVDF	GFBN	PP	PVDF	GFBN		
1.32	0.36	0.12	1.75	1/8"	9	13		6	12			
1.32	0.36	0.12	1.75	3/16"	9	13		6	12			
1.45	0.4	0.12	1.75	1/4"	10	14		6	12			
1.45	0.4	0.12	1.75	5/16"	10	14		6	12			
1.45	0.4	0.12	1.75	3/8"	10	14		6	12			
1.84	0.56	0.12	2.25	1/2"	21	25		15	21			
1.84	0.56	0.12	2.25	5/8"	21	25		15	21			
1.84	0.56	0.12	2.25	3/4"	21	25		15	21			



All Body Sizes – 1/8", 3/16", 1/4", 5/16", 3/8", 1/2" 5/8" and 3/4" Port Plate/Bag Port Male Connector

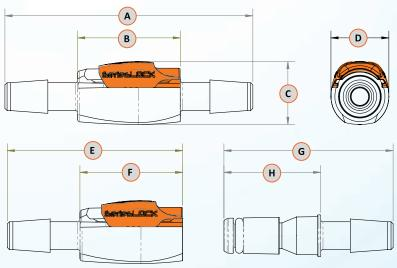
Caps and Plugs page 16-17





MICRO-CONNECT BARB (MBO) OPEN FLOW FITTINGS:





	MBO Series - Micro-Connect Barb Fittings (Dimension in Inches)									
Equivalent Tubing Size		В	С	D	E	F	G	Н		
1/16"	1.33	0.92	0.57	0.52	1.12	0.92	1.07	0.87		
1/8"	1.73	0.92	0.57	0.52	1.32	0.92	1.27	0.87		
3/16"	2.13	0.92	0.57	0.52	1.52	0.92	1.47	0.87		
1/4"	2.23	0.92	0.57	0.52	1.57	0.92	1.52	0.87		

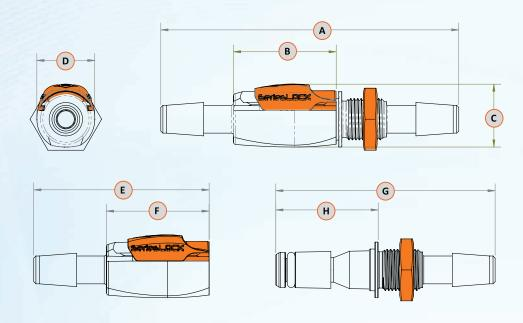
Open Assembly Weights (gr)										
Tubing	Fe	emale Assemb	ly	Male Assembly						
Size	PP	PVDF	GFBN	PP	PVDF	GFBN				
1/16"	1.5	2.9		0.8	1.6					
1/8"	1.6	3.1		0.8	1.7					
3/16"	1.8	3.5		1.0	2.0					
1/4"	1.8	3.5		1.0	2.0					



Barb (MBO) Open Flow Female and Male -1/16", 1/8", 3/16" and 1/4"



MICRO-CONNECT PANEL MOUNT (MPMO) OPEN FLOW FITTINGS:



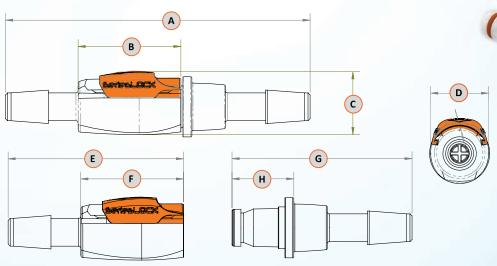
MPMO Series - Micro-Connect Panel Mount Fittings (Dimension in Inches)										
Equivalent Tubing Size	Α	В	С	D	E	F	G	Н		
1/16"	1.78	0.92	0.57	0.52	1.12	0.92	1.52	0.92		
1/8"	2.18	0.92	0.57	0.52	1.32	0.92	1.72	0.92		
3/16"	2.58	0.92	0.57	0.52	1.52	0.92	1.92	0.92		
1/4"	2.68	0.92	0.57	0.52	1.57	0.92	1.97	0.92		

Open Assembly Weights (gr)										
Tubing	Fe	emale Assemb	ly	Male Assembly						
Size	PP	PVDF	GFBN	PP	PVDF	GFBN				
1/16"	1.5	2.9		1.3	2.7					
1/8"	1.6	3.1		1.4	2.8					
3/16"	1.8	3.5		1.6	3.1					
1/4"	1.8	3.5		1.6	3.1					



Panel Mount (MPMO) Open Flow Female and Male – 1/16", 1/8", 3/16" and 1/4"

MICRO-CONNECT BARB (MBV) VALVED FLOW FITTINGS:



	MBV Series - Micro-Connect Barb Fittings (Dimension in Inches)										
Equivalent Tubing Size	Α	В	С	D	E	F	G	Н			
1/16"	1.73	0.92	0.57	0.52	1.12	0.92	1.08	0.56			
1/8"	2.13	0.92	0.57	0.52	1.32	0.92	1.28	0.56			
3/16"	2.53	0.92	0.57	0.52	1.52	0.92	1.48	0.56			
1/4"	2.74	0.92	0.57	0.52	1.57	0.92	1.62	0.56			

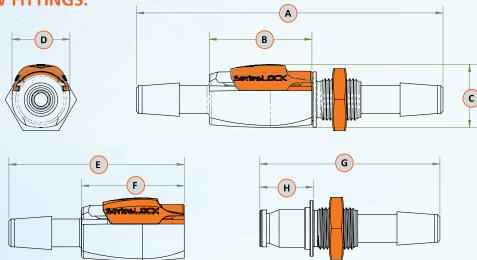
Valved Assembly Weights (gr)									
Tubing	Fe	emale Assemb	ly	Male Assembly					
Size	PP	PVDF	GFBN	PP	PVDF	GFBN			
1/16"	1.7	3.4		1.1	2.2				
1/8"	1.8	3.6		1.1	2.3				
3/16"	2.0	4.0		1.3	2.6				
1/4"	2.0	4.0		1.3	2.6				

	Open Assembly Weights (gr)									
Tubing	Fe	emale Assemb	ly	Male Assembly						
Size	PP	PVDF	GFBN	PP	PVDF	GFBN				
1/16"	1.6	3.3		0.9	2.0					
1/8"	1.7	3.4		1.0	2.1					
3/16"	1.9	3.9		1.2	2.5					
1/4"	1.9	3.9		1.2	2.4					



Barb (MBV) Valved Flow Female and Male – 1/16", 1/8", 3/16" and 1/4"

MICRO-CONNECT PANEL MOUNT (MPMV) VALVED FLOW FITTINGS:



	MPMV Series - Micro-Connect Barb Fittings (Dimension in Inches)										
Equivalent Tubing Size		В	С	D	E	F	G	Н			
1/16"	1.77	0.92	0.57	0.52	1.12	0.92	1.08	0.48			
1/8"	2.17	0.92	0.57	0.52	1.32	0.92	1.28	0.48			
3/16"	2.57	0.92	0.57	0.52	1.52	0.92	1.48	0.48			
1/4"	2.72	0.92	0.57	0.52	1.57	0.92	1.62	0.48			

	Valved Assembly Weights (gr)										
Tubing	Fe	emale Assemb	ly	Male Assembly							
Size	PP	PVDF	GFBN	PP	PVDF	GFBN					
1/16"	1.7	3.4		1.8	3.7						
1/8"	1.8	3.6		1.9	3.8						
3/16"	2.0	4.0		2.1	4.2						
1/4"	2.0	4.0		2.1	4.2						

Open Assembly Weights (gr)										
Tubing	Fe	emale Assemb	ly	Male Assembly						
Size	PP	PVDF	GFBN	PP	PVDF	GFBN				
1/16"	1.6	3.3		1.7	3.6					
1/8"	1.7	3.4		1.7	3.7					
3/16"	1.9	3.9		1.9	4.0					
1/4"	1.9	3.9		1.9	4.0					

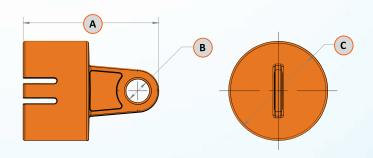


Panel Mount (MPMV) Valved Flow Female and Male – 1/16", 1/8", 3/16" and 1/4"



CAPS:






Tubing S	Tubing Size Cap (Dimension in Inches)									
Tubing Size	Α	В	С							
1/8"	1.29	0.25	0.64							
3/16"	1.29	0.25	0.64							
1/4"	1.30	0.25	0.76							
3/8"	1.30	0.25	0.76							
1/2"	1.50	0.25	1.06							
3/4"	1.50	0.25	1.06							

Т	Tubing Size Weights (gr		
Tubing Size	PP		
1/8"	1.29		
3/16"	1.29		
1/4"	1.30		
3/8"	1.30		
1/2"	1.50		
3/4"	1.50		



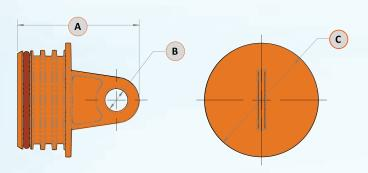
Caps-1/8", 3/16", 1/4", 3/8", 1/2" and 3/4"





PLUGS:





Tubing Size Cap (Dimension in Inches)			
Tubing Size	Α	В	С
1/8"	1.31	0.25	0.79
3/16"	1.31	0.25	0.79
1/4"	1.36	0.25	0.79
3/8"	1.36	0.25	0.79
1/2"	1.36	0.25	1.25
3/4"	1.36	0.25	1.25

Tubing Size Weights (gr			
Tubing Size PP			
1/8"	1.4		
3/16"	1.4		
1/4"	1.7		
3/8"	1.7		
1/2"	2.9		
3/4"	2.9		



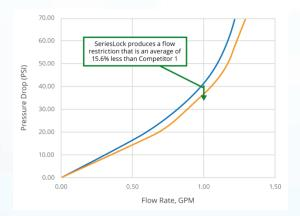
Caps- 1/8", 3/16", 1/4", 3/8", 1/2" and 3/4"





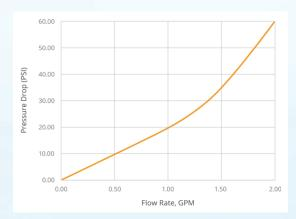
WATER FLOW TEST DATA





W.	WATER FLOW – 1/8" Barb Fittings			
FLOW RATE	PRESSURE DROP (PSI)		PERCENT	
(GPM)	SeriesLock	Competitor 1	CHANGE (PSI)2	
0.00	0.00	0.00	0.00%	
0.60	16.08	20.00	-19.61%	
0.90	31.01	35.00	-11.40%	
1.10	43.20	50.00	-13.61%	
1.20	54.24	66.00	-17.82%	

SeriesLock[™] produces a flow restriction that is an average of 15.6% less than Competitor 1



WATER FLOW – 3/16" Barb Fittings			
FLOW RATE	PRESSURE DROP (PSI)		
(GPM)	SeriesLock	Competitor 1	CHANGE (PSI)2
0.00	0.00	0.00	0.00%
0.60	16.08	0.00	0.00%
0.90	31.01	0.00	0.00%
1.10	43.20	0.00	0.00%
1.20	54.24	0.00	0.00%

No competitor product commercially available at this time.

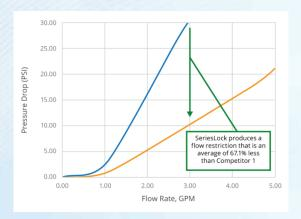
	30.00	
	25.00	SeriesLock produces a flow restriction that is an average of 30.7% less than Competitor 1
(PSI)	20.00	
Pressure Drop (PSI)	15.00	
Press	10.00	
	5.00	
	0.00	
	0.00	0.50 1.00 1.50 2.00 2.50 3.00 3.50 4.00
		Flow Rate, GPM

WATER FLOW – 1/4" Barb Fittings				
FLOW RATE	PRESSURE DROP (PSI)			
(GPM)	SeriesLock	Competitor 1	CHANGE (PSI)2	
0.00	0.00	0.00	0.00%	
1.51	4.07	6.06	-32.83%	
3.46	19.71	28.15	-29.98%	
3.52	20.47	29.90	-31.53%	
3.60	21.56	30.09	-28.35%	

SeriesLock™ produces a flow restriction that is an average of 30.7% less than Competitor 1.







WATER FLOW – 3/8" Barb Fittings			
FLOW RATE	PRESSURE DROP (PSI)		PERCENT
(GPM)	SeriesLock	Competitor 1	CHANGE (PSI)2
0.00	0.00	0.00	0.00%
1.06	0.96	2.84	-66.10%
2.85	8.01	28.85	-72.23%
3.17	9.75	31.45	-68.99%
3.62	12.35	31.89	-61.26%

 $SeriesLock^{\tiny{\text{TM}}}\ produces\ a\ flow\ restriction\ that\ is\ an\ average\ of\ 67.1\%\ less\ than\ Competitor\ 1.$

	10.00	
	9.00	
	8.00	
(IS	7.00	SeriesLock produces a flow
Pressure Drop (PSI)	6.00	restriction that is an average of 35.1% less than Competitor 1
re Dr	5.00	
essui	4.00	
P	3.00	
	2.00	
	1.00	
	0.00	1.00 2.00 3.00 4.00 5.00 6.00 7.00
		Flow Rate, GPM

WATER FLOW – 1/2" Barb Fittings			
FLOW RATE	PRESSURE DROP (PSI)		PERCENT
(GPM)	SeriesLock	Competitor 1	CHANGE (PSI)2
0.00	0.00	0.00	0.00%
1.88	0.41	0.70	-40.91%
4.00	1.97	2.90	-32.08%
6.70	4.81	7.74	-37.87%
8.30	5.96	8.50	-29.93%

SeriesLock™ produces a flow restriction that is an average of 35.1% less than Competitor 1.

	10.00
	9.00
	8.00
(IS	7.00
Pressure Drop (PSI)	6.00
e Dro	5.00
ssur	4.00
Pre	3.00
	2.00
	1.00
	0.00
	0.00 1.00 2.00 3.00 4.00 5.00 6.00 7.00
	Flow Rate, GPM

WATER FLOW – 3/4" Barb Fittings			
FLOW RATE	PRESSURE	PERCENT	
(GPM)	SeriesLock	Competitor 1	CHANGE (PSI)2
0.00	0.00	0.00	0.00%
3.36	1.04	0.00	0.00%
5.06	2.40	0.00	0.00%
7.69	4.56	0.00	0.00%
8.92	4.69	0.00	0.00%

No competitor product commercially available at this time.





CHANGING THE WAY YOU CONNECT

SERIESLOCK COMPONENTS			
MATERIALS			
COMPONENT	STANDARD	OPTION	
Main Body Components	Polypropylene (PP)	Acetal (AC)	
		Glass Filled Black Nylon (GFBN)	
		Polysulfone (PS)	
		Polyvinylidene fluoride (PVDF)	
Slide Button / Main Latch	Polycarbonate	-	
Slide Button / Main Latch Color	Orange	Natural, Red, Blue - Special Order Only	
Springs	Stainless	Non-Magnetic	
Seals	Buna-N	EPDM, Silicone and Viton	
		Non-Lube (Silicone Only)	
CONNECTIONS	1/16" to 3/4" Tubing		
LUBRICANTS	PFPE (biocompatible, inert)		
PRESSURE	Vacuum to 90psi, 6.2 bar		
TEMPERATURE (CONTINUOUS)	AC: 32°F to 180°F (0°C to 82°C)		
	GFBN: 32°F to 450°F (0°C to 232°C)		
	PP: 32°F to 160°F (0°C to 71°C)		
	PVDF: 32°F to 250°F (0°C to 121°C)		
	PS: -40°F to 282°F (-40°C to 139°C)		
SPILLAGE (AT RATED PRESSURES)	Small Housing (1/8" to 3/16" Tubing) <0.05cc per disconnect		
	Medium Housing (1/4" to 3/8" Tubing) <0.05cc per disconnect		
	Large Housing (1/2" to 3/4" Tubing) <0.1cc per disconnect		

INTERNAL SURFACE AREAS (IN²)		
SMALL BODY (-2 / -3)		
Open Female	0.88	
Valved Female	0.97	
Open Male	2.67	
Valved Male	1.55	

MEDIUM BODY (-4 / - 5 / - 6)		
Open Female	1.64	
Valved Female	1.99	
Open Male	3.72	
Valved Male	2.37	

LARGE BODY (-8 / -10 / -12)		
Open Female	5.01	
Valved Female	6.11	
Open Male	8.99	
Valved Male	6.36	



Micro Housing (1/16" to 1/4" Tubing) <0.05cc per disconnect

WWW.ELDONJAMES.COM

Eldon James Corporation • Phone: 970-667-2728 • Sales@eldonjames.com

